

# CLOSED LOOP RECYCLING OF ALKALINE ETCHANT



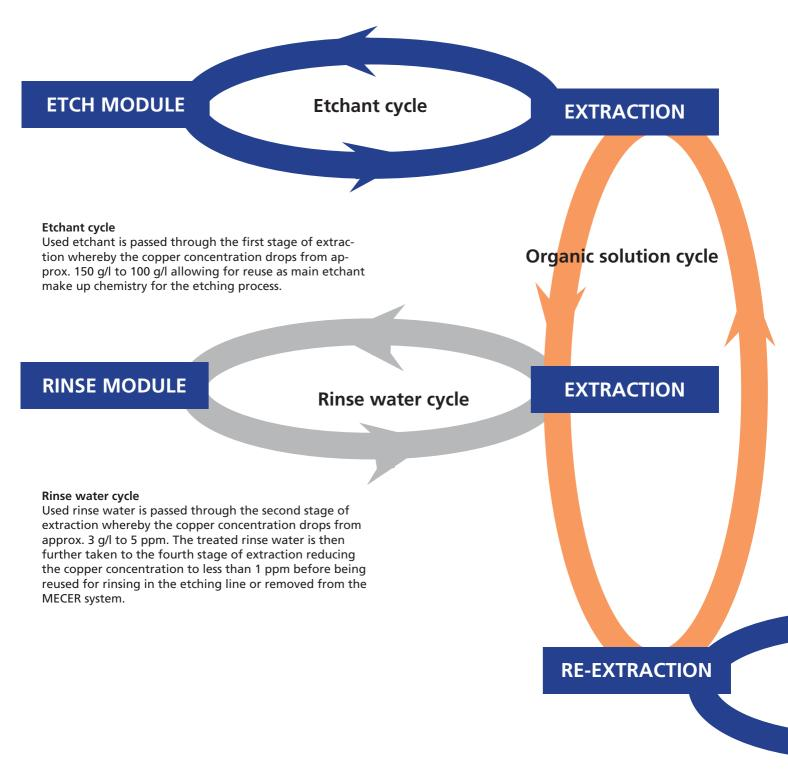
http://www.sigma-gruppen.com

# The MECER process for alkaline etching

During the etching process of printed circuit boards, the etchant becomes increasingly loaded with copper. Optimum etching performance is achieved when the copper concentration of the etchant is between 140-160 g/l with an equivalent amount of chloride ion and some free ammonia. Maintaining such composition requires that spent etchant is intermittently removed and replaced by make up chemistry.

Instead of disposing large volumes of spent etchant, the integration of a MECER system will regenerate the used

etchant for subsequent return to the etching machine. Simultaneously a small amount of additive chemistry and ammonia gas is added to compensate for drag-out losses from the etching chamber. The water used for rinsing the printed circuit boards is conventionally disposed of through an expensive waste water treatment plant, while by integration of a MECER system the excess water can be disposed of as environmentally acceptable product with a copper concentration <1 ppm.



An integrated MECER system has three main functions:

- Solvent Extraction (SX) for removal and transfer of copper from used etchant and rinse water to an acid electrolyte. Two types of solvent extraction units exist, the Mixer Settler unit and the Mixer Extractor unit.
- Electrowinning (EW) for transfer of the copper from said electrolyte for production of high quality copper metal.
- Auxiliary equipment such as process control system, transport tanks and buffer tanks etc.

#### The Mixer Settler

The Mixer Settler is an apparatus used for solvent extraction which includes the following functions. In the mixing chamber (Mixer) two in each other insoluble solutions, (one is organic and the other aqueous) are mixed whereby transfer of copper ions between the two solutions takes place. The liquid dispersion overflows into a large separation chamber (Settler) where it settles into two liquid layers under the influence of gravity. The upper layer is the low density organic solution and the lower is the high density aqueous solution. In the far end of the mixer settler the two solutions leave the unit overflowing to separate exits as pure aqueous and organic liquids.

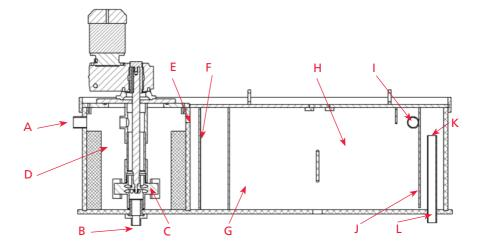
#### **Organic solution cycle**

The organic solution is loaded with copper from etchant and rinse water in the first and second stage of extraction. In the third stage the copper leaves the organic solution and transfers to the acid electrolyte. In the fourth stage a combined washing/extraction operation is accomplished where the organic solution is washed with regenerated rinse water. At the same time the copper concentration of the regenerated rinse water is reduced to <1 ppm. Having passed the fourth stage the organic solution is ready for a new extraction cycle.

# Acid electrolyte cycle

Acid electrolyte from the electrowinning cell is passed through the third stage increasing its copper concentration with approx. 20 g/l before being returned for continuous copper plating in the electrowinning cell.

# Acid electrolyte cycle ELECTROWINNING

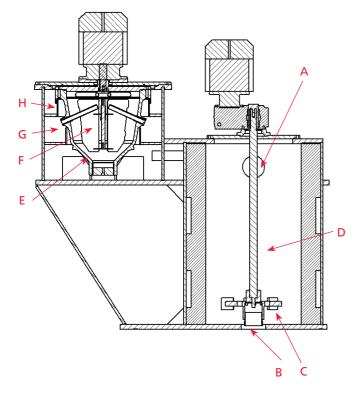


- A. Inlet of organic solution
- B. Inlet of aqueous solution
- C. Mixing impeller
- D. Mixing Chamber (Mixer)
- E. Dispersion overflow
- F. Dispersion distribution wall
- G. Separation chamber (Settler)
- H. Separated solutions, where organic solution (low density) forms the upper, and the aqueous solution (high density) the lower layer
- I. Organic solution overflow exit
- J. Separation wall between the organic and aqueous solutions
- K. Aqueous solution overflow
- L. Aqueous solution exit

# ADVANTAGES

# The Mixer Extractor

The Mixer Extractor is an apparatus used for solvent extraction which includes the following functions. In the mixing chamber (Mixer) two in each other insoluble solutions, (one is organic and the other aqueous) are mixed whereby transfer of copper ions between the two solutions takes place. The liquid dispersion overflows into a centrifuge where it is allowed to separate into two layers. The inner layer is the low density organic reagent solution and the outer layer is the high density aqueous solution. In the outlets of the extractor, the two solutions are taken out as pure aqueous and organic reagent liquids.



- A. Inlet of organic reagent
- B. Inlet of aqueous solution
- C. Mixing impeller
- D. Mixing Chamber (Mixer)
- E. Separation chamber (Extractor)
- F. Separated solutions, where reagent (low density) forms the inner and the aqueous solution (high density) forms the outer layer
- G. Organic reagent outlet
- H. Aqueous solution outlet

# Replenisher consumption is reduced by 100%

The etching chemistry is recycled and one does not need to add any replenisher. Only a small amount of additive chemistry and ammonia gas is fed to the etching machine to keep operating parameters within specification limits.

# Recovery of pure metallic copper

The final product from the recycling is 99,995 % pure copper, which can be sold to the metal market. Each copper sheet weights around 130 kg.

# **Reduction of water consumption**

The quantity of water used for rinsing can be reduced thanks to recycling and its content of copper is also recovered as pure metallic copper. The water that still has to be disposed of has a copper concentration <1 ppm.

# Sludge elimination in the rinsing section

The rinse water cycle of the MECER system eliminates the formation of sludge in the rinse section of the etching line reducing cost for water.

# **Optimally controlled etching condition**

By the integration of a MECER system all parameters for consistent and high performance etching will be controlled. pH, copper and chloride concentrations are kept within a very tight range.

# Etching of film and screen print circuit boards

The ability to choose and maintain constant etching conditions, and to replace the replenisher with regenerated rinse water in the first rinsing section, provides the possibility to use alkaline etchant for dry film and screen print circuit boards.

# **Reduced possibilities for liability**

With a 100% reduction in replenisher consumption, and no spent etchant to be sent away, the possibilities for liability are dramatically reduced.

# Secured etching operation

The integrated MECER operation is compatible with all commercially available alkaline etchants. It is configured in such a way that if the system should ever fail, for whatever reason, it is possible to continue the etching operation according to the original (once through) nonrecovery etching procedure.

# **Buffering capacity**

The integrated MECER installation includes a buffer tank capacity for independent etching operation. It also optimizes the available operation hours for the regeneration system as well as for the etching operation.

### Short pay-back time

By the cost reduction for replenisher, rinse water and expensive chemicals for water treatment, as well as the revenue from the produced high quality copper, the pay back time on investment is usually between 6-18 months.

#### Low maintenance cost

A high grade of automation and optimized design, provides for low maintenance cost.

#### No hazardous gases

The electrowinning technology used in the system is well known by the PCB industry and has no formation of highly hazardous gases.

#### **Reduces future cost increase**

The elimination of replenisher reduces the influence of future increase in etchant prices.

### Location of installation

The MECER system can be installed anywhere within the plant independent on the distance to the etching line.

### Many years of operation experience

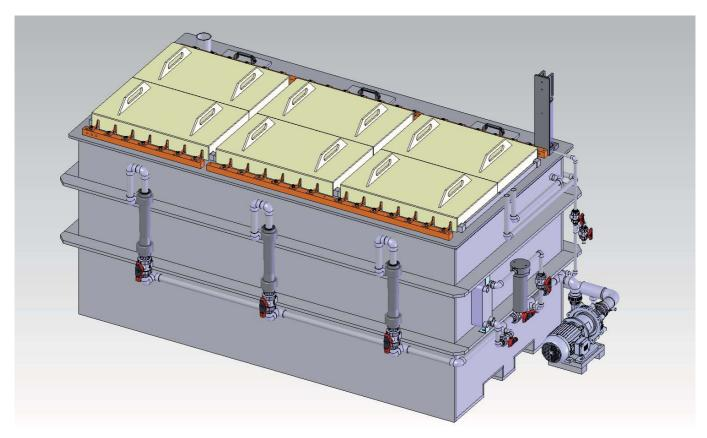
The MECER system has been on the market for nearly 30 years giving an unbeatable know-how and operation experience.



Buffer tanks

# **Environmentally friendly**

Since the need for transportation of voluminous hazardous chemicals is drastically reduced, the risk for environmental contamination is eliminated. Logistics situation is improved and natural resources are saved.



Electrowinning cell

# General

The capacity of a particular MECER installation depends primarily of the total throughput of copper in the etching line per 24 hour. There are basically two types of extraction equipment available, the Mixer Settler and the Mixer Extractor units. Choice of equipment type depends on the capacity required.

A complete integrated MECER system contains the following process units:

- Extraction unit (SX)
- Electrowinning unit (EW)
- Buffer tanks
- Etching control unit
- PLC based control system
- Auxiliary equipment

### Why Mixer Settler or Mixer Extractor?

Mixer Settler units only utilizes gravity force to separate the organic from the aqueous phase in the Settler part. This is the best solution for small and medium capacity demands. For equipment with high capacity, the Mixer Settler unit would be very large and it is for these units more favorable to use a Mixer Extractor unit. In a Mixer Extractor unit, the separation of the organic and the aqueous phase is taking place in a centrifuge where the separation speed is accelerated by centrifugal force.



Mixer Extractor unit

#### Installation

Both Mixer Settler and Mixer Extractor alternative systems are designed with separate parts for solvent extraction, electrowinning, control equipment and buffer tanks which make it flexible to install at various locations. The solvent extraction part includes Mixer Settlers or Mixer Extractors and all necessary auxiliary, pumps, motors and instruments. Included in electrowinning part are the circulation tank, electrowinning baths, rectifier and other necessary equipment. The buffer tank part contains tanks, pumps and instruments.

#### **Etching control unit**

This unit includes density control module and pH control instrument for the operating etchant and is used to control dosing of additive, regenerated etchant and ammonia gas. It is complete with all functions necessary for maintaining constant etching conditions.

#### PLC based control system

The function of the MECER system is controlled by PLC based system providing fully automatic operation and alarm management.

### **Auxiliary equipment**

The following is a list of equipment which optionally, depending on the situation at each individual installation, may be included in the delivery.

- Etching control unit
- Buffer tanks
- Cathode rinse station



Mixer Settler unit

With its 30 years of experience in liquid-liquid extration Sigma Engineering AB has a leading position in this area. With the MECER process, a patented solvent extraction technique has been employed to accomplish the integrated recovery of etchants.

More than 100 MECER installations have been installed at printed circuit board facilities world-wide, some of them in operation for more than ten years. Increasing environmental concern during recent years has strongly influenced the efforts of the Printed Circuit Board industries in the areas of chemical waste treatment and recovery. Primary importance seems to be placed on those systems which are capable of providing point-of-source, closed-loop recycling, and thereby the possibility for material reuse. The patented MECER system provides for such recycling of acidic as well as alkaline etchant. Additionally, the process is totally integrated into the printed circuit board production scheme.

In response to requirements from the PCB industry during the latest years Sigma Engineering AB has developed the recovery system for acidic cupric chloride etchant called the acidic MECER. This process is quite similar to the alkaline MECER, on the market since 30 years, also using solvent extraction and electrowinning technology. All the basic closed circuit concepts are essentially the same. It goes without saying that Sigma in this new development relies on a long term experience and know how gathered from many deliveries of the alkaline MECER.



Sigma Engineering Box 2097 SE-650 02 Karlstad Phone: +46 54 54 85 50 Fax: +46 54 54 78 76 mailbox@sigma-mecer.com

http//www.sigma-gruppen.com